Czech National Food Consumption Survey: Method and Application of Results

Efcoval Closing Conference, 9-10 September 2009, Utrecht, the Netherlands

Dofkova M., Ruprich J., Jakubikova M., Rehurkova I., Blahova J.

National Institute of Public Health, Palackeho 3a, 612 42 Brno, Czech Republic, dofkova@chpr.szu.cz

Introduction

Food consumption surveys provide important information about consumption patterns and trends in the population. In the Czech Republic series of three national food consumption surveys were realized through household budget survey (HBS) method in years 1990 - 2000 (1). Disadvantage of this access was a possibility to obtain data only for "average person" in the population. That is why an individual dietary survey on the national level (SISP) was organized for the first time in 2003 -2004(2).

Method

SISP was conducted by the method of repeated 24-hour recall which involved age and gender representative sample of the population both from urban and rural areas. Methodology of the study was based on results of the EFCOSUM project (3, 4). Total number of participants was 2590 men and women in the age range from 4 to 90 years. Sampling and interviews with respondents were carried out in the cooperation with GfK Company. Assistance of research agency was evaluated as the best solution considering the extent of study. Data collection was proportionally distributed during the whole year and covered all days in the week.

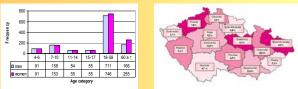


Fig 3: Number of subjects in the study

SZU








Fig 2: Example from the picture book

Two non-consecutive 24-h recalls were realized with every participant. To estimate portion sizes a picture book and household measures were used. Recalls were conducted as face-to-face interview by trained interviewers and took place in participants households. Repeated interview proceeded within a period of 1 to 6 months after the first recall and addressed another day of the week. Information was registered to paper questionnaires and subsequently transferred to electronic form. Data handling and analyzing were done in Paradox database software. Intakes of 515 individual foodstuffs were assessed.

Results

Primary application of results from SISP is in the health risk assessment but they are also used in many projects focused on nutrition and food safety.

65

eating habits

RASEF

http://www.szpi.gov.cz

Dietary Exposure Monitoring Programme

- has been realizing in the CR since 1994 as Total Diet Study. Food consumption data from SISP are used for estimation of dietary exposure to contaminants and some micronutrients (about 150 individual chemical substances). http://www.szu.cz/publikace/monitoring-zdravi-a-zivotniho-prostred

- data from SISP have been used for preliminary evaluation

of nutritional status in specific age groups. Results have

- SISP food consumption data are applied in the health risk

assessment. In 2008 there were 56 notifications sent to the

Rapid Alert System for Food and Feed

been compared with available recommendations.

RASFF system from the Czech Republic.

http://ec.europa.eu/food/food/rapidalert/index_en.htm




Fig 5: Main dietary sources of cadmium in the CR

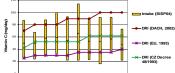


Fig 6: Vitamin C intake for children 6-15 years in the CR

Age (years

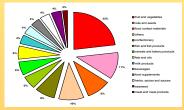


Fig 7: Proportion of food groups in notifications sent to RASFF in 2008

efsa

European Food Consumption CHOVA Validation Project

European Food Safety Authority

- SISP results form a basis for the Czech part of

the Concise database where food consumption

data from different EU countries are compiled.

http://www.efsa.europa.eu/EFSA/ScientificPanels/DATEX/efs

e-1178620753812 ConciseEuropeanConsumptionDatabase.htm

- many databases set up originally for SISP were utilized in preparing of Czech national version of Epic-soft in the EFCOVAL project. http://www.efcoval.eu



SAFE FOODS, EXPOCHI

- are international projects where data from SISP have been used for probabilistic evaluation of exposure (MCRA) to selected contaminants. EXPOCHI project is aimed at children and SAFE FOODS at whole population (5).

http://www.safefoods.nl

Conclusions

Food consumption data originated from SISP are of wide appliance in the field of food safety and nutrition. Therefore repeating of such a study in the near future will be very worthwhile. The best solution appears to be an introduction of ongoing system for collecting food intake data.

DORKOVA M, KOPRIVA V, RESOVA D, REHURKOVA I, RUPRICH J: The development of food consumption in the Czech Republic after 1989. Public Health Nutr. 2001 Oct.4 Suppl 5:5999-1003. RUPRICH J, DOFKOVA M, REHURKOVA I, SLAMEINKOVA E, RESOVA D: Individual food consumption - the national study SISP4. CHFCH NIPH in Prague. 2006 available at URL: <u>http://www.chpr.szu.cz/spotrebapotravin.htm.</u> BRUSSARAD II, LOVIM KIRH, STEINGRIMSDOTTIEL, MOLLER A, KEARNEY J, DE HENALWS, BRACKER W: A European food consumption survey method - conclusions and recommendations. Eur J Clin Nutr. 2002 May;56 Suppl 2:589-94.

1. VOLATIER JL, TURRINI A, WELTEN D: Some statistical aspects of food intake assessment. Eur J Clin Nutr. 2002 May;56 Suppl 2: S46-52. 5. RUPRICH J, REHURKOVA I, BOON PE, SVENSSON K, MOUSSAVIAN S, VAN DER VOET H, BOSGRA S, VAN KLAVEREN JD, BUSK L: Probabilistic modelling of exposure doses and implications for health risk characterization: Glycoalkaloids from potatoes. Food Chem Toxicol. 2009 Mar;13

[Epub ahead of print]

Preliminary assessment of nutritional status and